### **Eau Claire Area School District**

Amount of

the Levy

2,458.23

804.38

2,811.64

278.37

6,352.62

Levy Type

COUNTY

**TOWN** 

**SCHOOL** 

**VOCATIONAL** 

**TOTALS** 

#### Assessed Value - \$284,700 (.225%)

Per \$1,000

Valuation

8.63

2.83

9.88

0.98

22.32

%

38.70

12.66

44.26

4.38

100.00

## **Menomonie Area School District**

# Assessed Value - \$28,924,100 (22.876%)

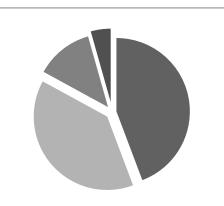
Amount of the Levy	Per \$1,000 Valuation	%
249,744.47	8.63	38.20
81,721.37	2.83	12.50
294,055.10	10.17	44.98
28,280.91	0.98	4.32
653,801.85	22.61	100.00

#### **Elk Mound Area School District**

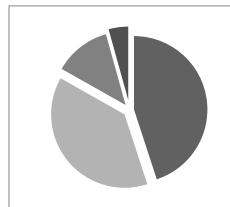
Assessed Value - \$97,231,500 (76.899%)

Amount of the Levy	Per \$1,000 Valuation	%
839,543.12	8.63	38.72
274,715.25	2.83	12.67
959,102.13	9.86	44.23
95,069.36	0.98	4.38
2,168,429.86	22.30	100.00

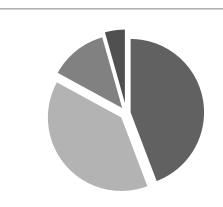
<sup>\*\*\*</sup>Note: There is no State levy in the 2019-2020 tax collection cycle.



Eau Claire School Levy 44.26% Dunn County Levy 38.70% Spring Brook Levy 12.66% Vocational School Levy 4.38%



Menomonie School Levy 44.98% Dunn County Levy 38.20% Spring Brook Levy 12.50% Vocational School Levy 4.32%



Elk Mound School Levy 44.23% Dunn County Levy 38.72% Spring Brook Levy 12.67% Vocational School Levy 4.38%